NEXTGEN INTERIOR FINISHES

NOTE: SEE FINISH PLAN SHEET

SYMBOL	ITEM	MANUFACTURER	SPECIFICATION AND COLOR	NOTES
C-1	CARPET TILE FLOORING	PATCRAFT CONTACT: J.J. TERZIGNI (614) 582-8731 JOSEPH.TERZIGNI@PATCRAFT.COM	STYLE: #42JPC COLOR: 522 SIZE: 24" x 24" INSTALLATION: ASHLAR PATTERN BACKER: ECOLOGIX INTERIOR FLOOR FINISH RADIANT FLUX: CLASS I	CARPET IS PROVIDED BY VERIZON AND INSTALLED BY THE GC
M-2	ENTRANCE MATTING	IMPACT SPECIALTIES CONTACT: MICHELLE BUEHLER MBUEHLER@IMPACTSPECIALTIES.COM PHONE: (570) 419-0529	HELIX Z2 TILE (WITH CARPET TREAD INSERT) TILE SIZE: 12" x 9" x 7/16" MAT SIZE: 6' x 10' AND 6' x 6' TILE COLOR: BLACK CARPET TREAD INSERT COLOR: WROUGHT IRON BORDER MODEL: HELIX Z1 TILE (WITHOUT CARPET TREAD INSERT) TILE COLOR: BLACK TILE/MODULE THICKNESS: 7/16" ASTM-E648, CLASS I, CRITICAL RADIANT FLUX, MINIMUM 0.45 WATTS/M²	Z1 TILE TO BE USED ADJACENT TO STOREFRONT ENTRANCE AND WITHIN VESTIBULES AS BORDER w/Z2 TILE. TILE TO BE PROVIDED BY VERIZON AND INSTALLED BY GC
V-2	LUXURY VINYL TILE	PORTICO SYSTEMS CONTACT: MIKE BEDFORD 102 TRADE STREET GREER, SC 29651 CELL (612) 209-4874 OFFICE (952) 470-4576 FAX(952) 470-4302 mbedford@porticosystems.com WWW. PORTICOSYSTEMS.COM	NATURES VIEW COLLECTION COLOR: GREY ONYX FINISH: OZOCOAT+ TECHNOLOGY ANTI-BACTERIAL, ANTI-FUNGAL: NO WAX & NO BUFF PROTECTION SIZE: 36" x 36" x 2.5MM THICKNESS WITH 28 MIL WEAR LAYER FIRE RATING: CLASS 1	LUXURY VINYL TILE IS PROVIDED/INSTALLED BY THE GC
CTF-1	CERAMIC TILE FLOORING	AMERICAN OLEAN NEOSPECK CONTACT: STU KINNEY STU@PANTHEONTILE.COM (972) 360-9774	PRODUCT - NEOSPECK COLOR: DARK GRAY NEO5 SIZE: 12"x24"; THICKNESS: 3/8" FINISH: UNPOLISHED; JOINTS 1/8" WIDE GROUT: LATICRETE SPECTRALOCK PRO, COLOR NO. 45 "RAVEN"	TILE IS PROVIDED/INSTALLED BY THE GC
VB-1	RESILIANT WALL BASE	JOHNSONITE CONTACT: THERESA THOMAS (440) 708-9318 THERESA.THOMAS@TARKETT.COM	JOHNSONITE MASQUERADE VIEWPOINT WALL BASE SIZE: 4" HIGH x 3/8" THICK COLOR: JOHN MW-69-V STERLING SILVERADO FIRE RESISTANCE: ASTM E84/NFPA 225 FLAME/SMOKE -CLASS A/LESS THAN 450 NOTE: USE NATIONAL PROGRAM #10538 WHEN ORDERING	MITER CUT THE ENDS AT INSIDE AND OUTSIDE CORNERS
CTB-1	CERAMIC TILE BASE	AMERICAN OLEAN NEOSPECK CONTACT: STU KINNEY STU@PANTHEONTILE.COM (972) 360-9774	PRODUCT - NEOSPECK COLOR: DARK GRAY NEO5 SIZE: 6"x12" P-36C9TB FINISH: UNPOLISHED; JOINTS 1/8" WIDE GROUT: LATICRETE SPECTRALOCK PRO, COLOR NO. 45 "RAVEN"	
FRP-1	ACROVYN	CONSTRUCTION SPECIALTIES CONTACT: LEIGH ELLERBEE PH: (888) 424-6287 LELLERBEE@C-SGROUP.COM	COLOR: #1407 "WINTER STANCE" TEXTURE: SUEDE THICKNESS: .060 THICKNESS SHEET SIZE: 4'-0" x 8'-0"	TOP OF ACROVYN TO BE INSTALLED @ 52" A.F.F.
C1	OPEN CEILING	BENJAMIN MOORE	PAINTED EXPOSED STRUCTURE, HANGER, FASTENERS, PIPING AND MECHANICAL SYSTEMS CEILING PAINT FINISH: PAINT P-1c	
C1-K13	OPEN CEILING	INTERNATIONAL CELLULOSE CORPORATION	K-13 THERMAL AND ACOUSTICAL FINISH COLOR: WHITE APPLIED THICKNESS: 1.5" FIRE RATING: CLASS 1, CLASS A	ALL CLIPS, HANGERS, SUPPORTS, SLEEVES AND OTHER ATTACHMENTS FOR ALL DUCTS, LIGHTING, ETC. TO SPRAY BASES ARE TO BE PLACED PRIOR TO THE APPLICATION OF THE SPRAY SYSTEM. PAINT ALL SUCH ELEMENTS WITH (2) COATS OF P-1 (BENJAMIN MOORE OC-149) BEFORE SPRAY APPLICATION. ALL INTERIOR WALLS SHALL BE SANDED AND READY FOR PAINTED FINISH TO PREVENT DUST. EXISTING JOISTS, GIRDERS, ETC. SHALL BE PAINTED (ITEM C1). INSTALL SPRAY INSULATION AS PER MANUFACTURERS REQUIREMENTS. CONTRACTOR SHALL PAINT EXPOSED METAL DECK WITH RUST INHIBITOR PRIOR TO APPLICATION OF ACOUSTICAL SPRAY. CONTRACTOR SHALL PREPARE AND READY EXISTING SURFACE AS REQUIRED PER MANUFACTURER'S REQUIREMENTS.
C2	GYPSUM BOARD CEILING	BENJAMIN MOORE	GYPSUM BOARD CEILING: SEE FINISH SCHEDULE	
C3	ACOUSTICAL CEILING TILE	ARMSTRONG CONTACT: MAUREEN CONE PH: (703)389-2701 MMCONE@ARMSTRONG.COM	ARMSTRONG "ULTIMA" 1910 - 24" x 24" x 3/4" EDGE PROFILE: 15/16" SQUARE LAY-IN COLOR: "WHITE" GRID: PRELUDE XL 15/16" EXPOSED TEE IN WHITE FIRE RATING: CLASS A	
C4	ACOUSTICAL CEILING TILE	ARMSTRONG CONTACT: MAUREEN CONE PH: (703)389-2701 MMCONE@ARMSTRONG.COM	ARMSTRONG "FINE FISSURED" 1729 - 24" x 48" x 5/8" EDGE PROFILE: 15/16" SQUARE LAY-IN COLOR: "WHITE" GRID: PRELUDE XL 15/16" EXPOSED TEE IN WHITE FIRE RATING: CLASS A	
L-1	PLASTIC LAMINATE	WILSONART CONTACT: (800) 433-3222	COLOR: "FASHION GREY" #D381-60 FINISH: MATTE FIRE RATING: CLASS 1 OR TYPE 604, 605, AND 607	
CG-1	CORNER GUARD	IMPACT SPECIALTIES MBUEHLER@IMPACTSPECIALTIES.COM	COLOR: "VIVID WHITE" PRODUCT: VA-034 SERIES 10'-0" FULL HEIGHT FIRE RATING: CLASS A	ORDERED THROUGH IMPACT AND INSTALLED BY GENERAL CONTRACTOR
CG-2	CORNER GUARD	IMPACT SPECIALTIES MBUEHLER@IMPACTSPECIALTIES.COM	COLOR: "STORM GRAY" PRODUCT: VA-034 SERIES 10'-0" FULL HEIGHT FIRE RATING: CLASS A	ORDERED THROUGH IMPACT AND INSTALLED BY GENERAL CONTRACTOR

PAINT COLORS - BENJAMIN MOORE

P-1	MANUFACTURER: BENJAMIN MOORE PRODUCT LINE: ULTRA SPEC, SCUF-X COLOR: OC-149 "DECORATOR'S WHITE" FINISH: SEE PAINT NOTES BELOW LOCATION: FRONT OF HOUSE WALLS
P-1c	MANUFACTURER: BENJAMIN MOORE PRODUCT LINE: REGAL SELECT COLOR: OC-149 "DECORATOR'S WHITE" FINISH: SEE PAINT NOTES BELOW LOCATION: FRONT OF HOUSE CEILING
P-2	MANUFACTURER: BENJAMIN MOORE PRODUCT LINE: ULTRA SPEC, SCUF-X COLOR: IOC-1616 "STORMY SKY", COLOR PREVIEW FINISH: SEE PAINT NOTES BELOW LOCATION: FRONT OF HOUSE ACCENT WALL (COOL GREY 10)
P-3	MANUFACTURER: BENJAMIN MOORE PRODUCT LINE: REGAL SELECT COLOR: 4C-1605 "WINTER SOLSTICE", COLOR PREVIEW FINISH: EGGSHELL ON WALLS, SEMI-GLOSS ALKYD ON DOORS & FRAMES LOCATION: BACK OF HOUSE (COOL GREY 4)
P-4	MANUFACTURER: BENJAMIN MOORE PRODUCT LINE: REGAL SELECT COLOR: PM-4 "BRILLIANT WHITE", COLOR PREVIEW FINISH: SEE PAINT NOTES BELOW LOCATION: BACK OF HOUSE CEILINGS

PAINT NOTES

TYPICAL APPLICATION AND INSTALLATION

WALLS: EGGSHELL ON WALLS AND SOFFITS
DOORS & FRAMES: SEMI GLOSS ALKYD
CEILING: MATTE LATEX

NOTE: ADD BONDING PRIMER FOR METAL

FRONT OF HOUSE CEILING:
PAINT ALL WIRES, RETURN AIR GRILLES, SUPPLY AIR GRILLES AND DUCTS TO MATCH ADJACENT CEILING AREA.

GYPSUM BOARD:
GYPSUM BOARD RECEIVING LATEX PAINT SHALL BE PRIMED WITH ONE (1) COAT OF VINYL PLASTIC SEALER PRIOR TO RECEIVING TWO (2) COATS OF FINISH PAINT.

WOOD TRIM:
WOOD TRIM RECEIVING ALKYD OR ENAMEL PAINT SHALL BE PRIMED WITH ONE (1) COAT OF ENAMEL UNDERCOATER PRIOR TO RECEIVING TWO (2) COATS OF PAINT.

BENJAMIN MOORE CONTACT:
MICHAEL ECKE
T: (201) 949-6130 C: (201) 783-7658
MICHAELECKE@BENJAMINMOORE.COM

ROOM FINISH SCHEDULE

ROOM #	ROOM NAME	FLOOR	BASE	WALL	CEILING	CABINET	COUNTERTOP	COMMENTS
101	RETAIL SALES	V-2, M-2	VB-1	P-1, P-2	C1 (P-1c), C1-K13	-	-	
102	HALL	V-2	VB-1	P-1, P-2	[illegible]	-	-	
103	OPERATIONS	C-1	VB-1	P-3	[illegible]	L-1	L-1	
104	MANAGER	C-1	VB-1	P-3	[illegible]	-	-	
105	STORAGE	C-1	VB-1	P-3	C3	-	-	
106	BREAK AREA	C-1, CTF-1	VB-1, CTB-1	P-3, FRP-1	C3	L-1	L-1	TOP OF FRP-1 TO BE INSTALLED @ 52" A.F.F., PAINT WALLS P-3 ABOVE FRP-1
107	JANITOR	CTF-1	CTB-1	P-3, FRP-1	C2 (P-4)	-	-	TOP OF FRP-1 TO BE INSTALLED @ 52" A.F.F., PAINT WALLS P-3 ABOVE FRP-1
108	HALL	C-1	VB-1	P-3	C3	-	-	
109	ELEC/TELCO	CTF-1	CTB-1	P-3	C3	-	-	
110	INVENTORY	C-1	VB-1	P-3	C3	-	-	
111	EXT. WOMEN	CTF-1	CTB-1	P-3, FRP-1	C2 (P-4)	L-1	-	TOP OF FRP-1 TO BE INSTALLED @ 52" A.F.F., PAINT WALLS P-3 ABOVE FRP-1
112	EXT. MEN	CTF-1	CTB-1	P-3, FRP-1	C2 (P-4)	L-1	-	TOP OF FRP-1 TO BE INSTALLED @ 52" A.F.F., PAINT WALLS P-3 ABOVE FRP-1
113	HALL	C-1	VB-1	P-3	C3	-	-	

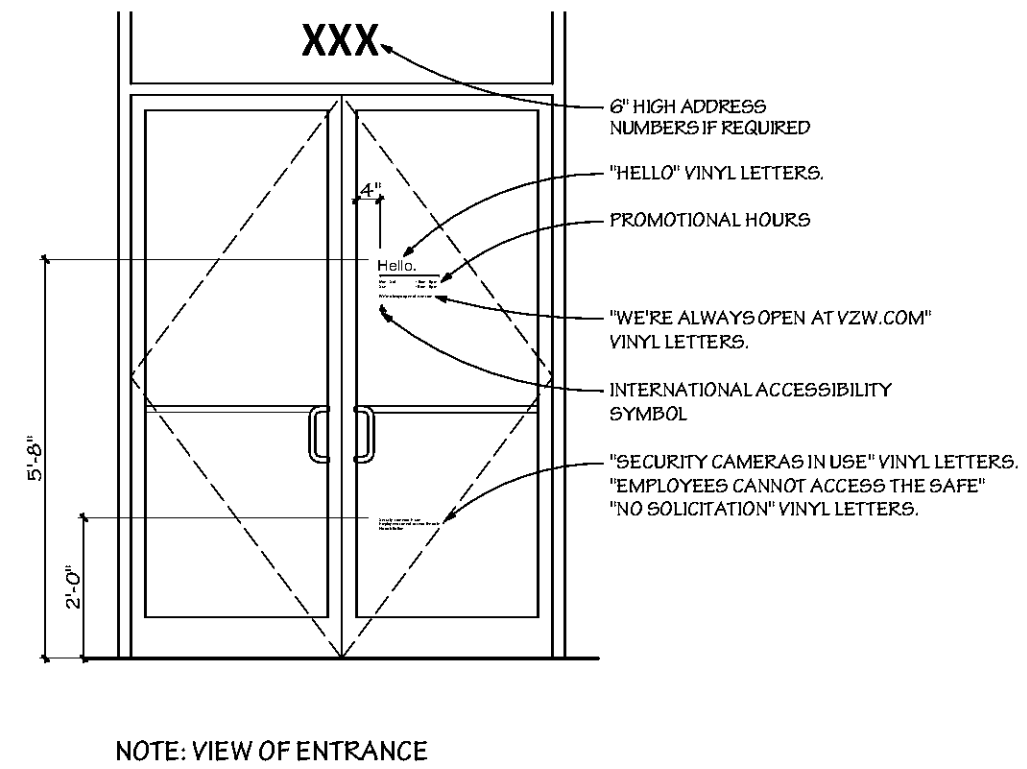

NOTE: VIEW OF ENTRANCE DOORS FROM EXTERIOR

1 ENTRANCE DOOR SIGNAGE DETAIL
SCALE: 1/2" = 1'-0"

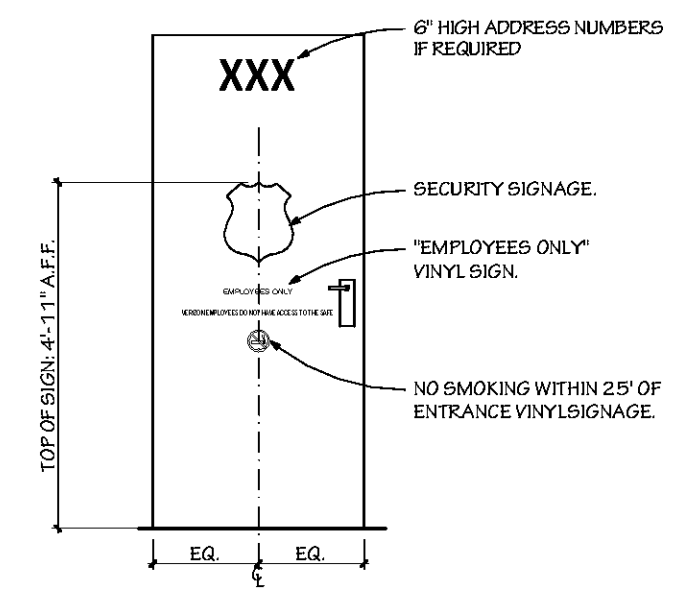

NOTE: VIEW OF DOOR FROM EXTERIOR

2 SECURITY SIGNAGE
SCALE: 1/2" = 1'-0"

GENERAL NOTES
THIS SHEET ONLY

1. ADDITIONAL SIGNAGE MAY BE REQUIRED BY REGION- COORDINATE WITH VERIZON PROJECT MANAGER.
2. TO ORDER VISUAL GRAPHIC SYSTEMS SIGNAGE CONTACT: ARLETTE DAVIS ADAVIS@VGS-INC.COM (800)203-0301 EXT. 109
3. ALL VINYL SIGNAGE APPLIED TO INSIDE FACE OF STOREFRONT u.n.o.
4. REFER TO TYPICAL SIGNAGE DETAILS ON SHEET 10.02 FOR ADDITIONAL INFORMATION.

DOOR SCHEDULE

DOOR NO.	ROOM NUMBER & NAME	SIZE	STYLE	DOOR MATERIAL	DOOR FINISH	FRAME MATERIAL	FRAME FINISH	HEAD & JAMB DETAIL	RATING	LOCKSET	FLOOR STOP	CLOSER	KICK-PLATE	ELECTRIC STRIKE	DOOR POSITION CONTACT	CARD READER	COMMENTS
101	101 RETAIL SALES	(2) 3'-0" x 7'-0" x 1 3/4"	BB	ALUMINUM & GLASS	MATCH EXISTING	ALUMINUM	MATCH EXISTING	-	NONE	PANIC-1	NO	YES	NO	NO	YES	YES	A, E; CLOSER SHALL BE BY DOOR MANUFACTURER, DOOR SHALL BE EQUIPPED WITH PANIC BAR HARDWARE, BY OTHERS. SURFACE-APPLIED BOTTOM WEATHERSTRIP WITH FLEXIBLE BLADE GASKET TO BE FIELD APPLIED. ALL HARDWARE FOR EXTERIOR DOORS SHALL MEET FBC WIND LOAD, WATER INFILTRATION AND PRODUCT APPROVAL REQUIREMENTS.
102	102 HALL	3'-0" x 7'-0" x 1 3/4"	AA	STEEL, INSULATED	PAINT	H.M.	PAINT	2&3/31.01	NONE	PANIC-2	NO	YES	YES	NO	NO	NO	A, D, E; DOOR SHALL BE EQUIPPED WITH PANIC BAR HARDWARE, BY OTHERS. EXIT ONLY.
103	103 OPERATIONS	3'-0" x 7'-0" x 1 3/4"	CC	WOOD SOLID CORE & GLASS	PAINT	H.M.	PAINT	4/31.01	NONE	ENTRY-2	YES	YES	YES	YES	YES	YES	A, C, D; WITH 5" x 35"H VERTICAL [illegible] KIT WITH TWO-WAY MIRROR GLASS VISION PANEL *ENTRY-2 LOCKSET SHALL BE USED AND CARD ACCESS SHALL BE INSTALLED. CONTRACTOR SHALL INSTALL A PROXIMITY READER. CARD READER INSTALLED ON [illegible] REQUEST TO EXIT (REX) MOTION DETECTOR: BOSCH DS160i TO BE INSTALLED ON BOH [illegible]
104	104 MANAGER	3'-0" x 7'-0" x 1 3/4"	AA	WOOD SOLID CORE	PAINT	H.M.	PAINT	4/31.01	NONE	ENTRY-1	YES	YES	YES	NO	NO	NO	A, C, D
105	105 STORAGE	3'-0" x 7'-0" x 1 3/4"	AA	WOOD SOLID CORE	PAINT	H.M.	PAINT	4/31.01	NONE	ENTRY-1	YES	YES	YES	[illegible]	NO	NO	A, C, D
107	107 JANITOR	3'-0" x 7'-0" x 1 3/4"	AA	WOOD SOLID CORE	PAINT	H.M.	PAINT	4/31.01	NONE	ENTRY-1	YES	NO	YES	NO	[illegible]	NO	A, C, D
108	108 HALL	3'-0" x 7'-0" x 1 3/4"	AA	STEEL, INSULATED	PAINT	H.M.	PAINT	2&3/31.01	NONE	PANIC-2	NO	YES	YES	NO	[illegible]	YES	A, D, E; DOOR SHALL BE EQUIPPED WITH PANIC BAR HARDWARE, BY OTHERS.
109	109 ELEC/TELCO	3'-0" x 7'-0" x 1 3/4"	AA	WOOD SOLID CORE	PAINT	H.M.	PAINT	4/31.01	NONE	ENTRY-2	NO	YES	YES	YES	YES	YES	A, C, D; WITH HINGE PIN DOOR STOP
110	110 INVENTORY	3'-0" x 7'-0" x 1 3/4"	AA	STEEL	PAINT	H.M.	PAINT	4/31.01	NONE	[illegible]	NO	[illegible]	YES	YES	YES	[illegible]	A, C, D; WITH HINGE PIN DOOR STOP
111	111 EXT. WOMEN	3'-0" x 7'-0" x 1 3/4"	AA	WOOD SOLID CORE	PAINT	H.M.	PAINT	4/31.01	NONE	PRIVACY	[illegible]	[illegible]	YES	NO	NO	NO	A, C, D
112	112 EXT. MEN	3'-0" x 7'-0" x 1 3/4"	AA	WOOD SOLID CORE	PAINT	H.M.	PAINT	4/31.01	NONE	PRIVACY	NO	[illegible]	YES	NO	NO	NO	A, C, D; HINGE PIN DOOR STOP

COMMENT KEY
A. LOCKSET SHALL BE OPERATED FROM THE INTERIOR SIDE WITHOUT ANY SPECIAL KNOWLEDGE, EFFORT OR KEY.
B. EXISTING DOOR
C. HARDWARE SHALL BE STANDARD CYLINDRICAL LATCH TYPE WITH LEVER HANDLES
D. ALL FRAMES SHALL BE SHOP PRIMED AND FIELD FINISHED WITH SEMIGLOSS ENAMEL.
E. WEATHER-STRIPPED

NOTE: CONTRACTOR TO COORDINATE INVENTORY DOOR SECURITY LOCKING WITH VERIZON PROJECT MANAGER AND SECURITY VENDOR.

DOOR STYLE KEY
AA FLUSH DOOR
BB ALUMINUM AND GLASS ENTRY DOOR
CC FLUSH DOOR WITH 5" x 35" TWO-WAY MIRROR GLASS VISION PANEL

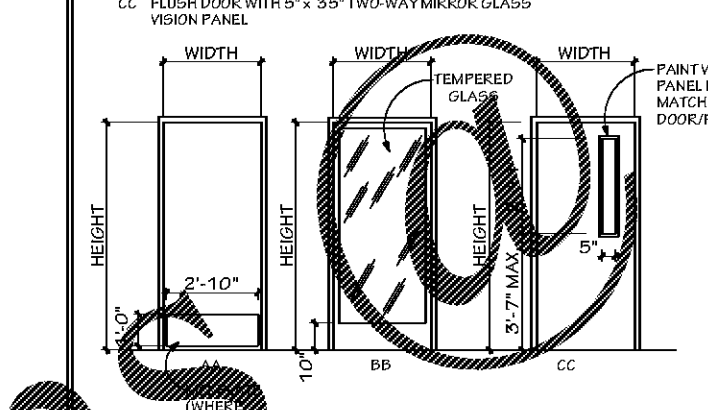

FRAME TYPE

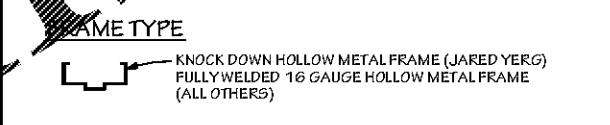

CONTRACTOR TO VERIFY ALL DOOR HARDWARE WITH VERIZON PROJECT MANAGER PRIOR TO BID SUBMISSION

DOOR SCHEDULE GENERAL NOTES:

1. REFER TO SECURITY DRAWINGS (SC.2.0 AND SC.3.0) FOR ADDITIONAL INFORMATION.
2. ALL CORES SHALL BE BEST LOCK (OR "BEST LIKE"), 7-PIN SMALL FORMAT INTERCHANGEABLE, HIGH-SECURITY DRILL RESISTANT CORES.
3. KEY ALL EXTERIOR DOORS ALIKE WITH ONE MASTER KEY.
4. KEY ALL INTERIOR DOORS SEPARATELY WITH ONE MASTER KEY.
5. LOCKSETS SHALL BE SCHLAGE SERIES RHODES (LEVER HANDLE). FINISH SHALL BE #626 SATIN CHROME PLATED," UNLESS OTHERWISE NOTED.
DOOR HANDLES & LOCKSETS TO BE PROVIDED BY SECURITY VENDOR. ALL OTHER DOOR HARDWARE TO BE PROVIDED BY GC.
7. DOOR FRAMES SHALL HAVE RUBBER SILENCERS, WHICH ARE TO BE INSTALLED AFTER FINAL PAINTING. SILENCERS SHALL BE #[illegible] GRAY, BY HAGER COMPANIES (800) 325-9995.
8. ALL DOOR HARDWARE FINISH SHALL BE US26D UNLESS NOTED OTHERWISE.
9. ALL INTERIOR TRIM HANDLES SHALL BE SCHLAGE RHO STYLE.
10. ALL EXTERIOR TRIM HANDLES SHALL BE VON DUPRIN 06 STYLE.
11. ALL STOREFRONT (CUSTOMER ENTRY) EXIT DEVICES SHALL USE HEX KEY DOGGING; STANDARD.
12. SUPRA 6 STOR-A-KEY REQUIRED IN TELCO ROOM WITH CONTROL KEY AND STORE MASTER.
13. SURFACE RODS TO BE USED ON RETROFIT APPLICATIONS WITH PERIMETER GLASS DOORS.
14. CONCEALED RODS TO BE USED ON NEW PERIMETER GLASS DOORS.
15. DOORS AND THEIR FRAMES SHALL BE PAINTED ON BOTH SIDES, UNLESS OTHERWISE NOTED.
16. HANDLES, PULLS, LATCHES, LOCKS, AND OTHER OPERABLE PARTS ON ACCESSIBLE DOORS SHALL HAVE A SHAPE THAT IS EASY TO GRASP WITH ONE HAND AND DOES NOT REQUIRE TIGHT GRASPING, PINCHING, OR TWISTING OF THE WRIST TO OPERATE. OPERABLE PARTS OF SUCH HARDWARE SHALL BE 34 INCHES MINIMUM AND 48 INCHES MAXIMUM ABOVE THE FLOOR PER ICC A117.1-2009 ACCESSIBLE AND USABLE BUILDINGS AND FACILITIES SECTION 404.2.6 DOOR HARDWARE. SEE DOOR SCHEDULE FOR ADDITIONAL INFORMATION.
17. WHERE RESTROOMS HAVE MULTI-FIXTURES, DOOR SHALL HAVE PUSH/PULL PLATES BY HAGER COMPANIES (800) 325-9995. PUSH PLATE SHALL BE 4" x 16" STAINLESS STEEL # 30S BEVELED. PULL PLATE SHALL BE 4" x 16" STAINLESS STEEL #30 SERIES WITH 10" PULL (33J) OR APPROVED EQUAL. FINISH SHALL BE 26D (SATIN CHROME PLATED).
18. REFER TO MECHANICAL DRAWINGS FOR DOOR UNDERCUT LOCATIONS.
19. 'ELECTRIFIED' REFERS TO CARD ACCESS LOCATIONS ONLY FOR ELECTRIFIED HARDWARE OR TRIM.
20. 'ACTIVE' REFERS TO THE MAIN DOOR IN A DOUBLE DOOR PORTAL.
21. 'PASSIVE' REFERS TO THE SECONDARY DOOR IN A DOUBLE DOOR PORTAL - EXIT ONLY.

OTHER HARDWARE (SEE LOCKSET KEY FOR ADDITIONAL HARDWARE SPECIFIC TO CERTAIN LOCKSET TYPES)

FLOOR STOPS:
- #243F DOME STOP, US26D BY HAGER COMPANIES (800) 325-9995.

CLOSERS:
- INTERIOR DOOR CLOSERS SHALL BE NORTON SERIES 1600 REGULAR ARM BY NORTON DOOR CONTROLS (800) 438-1962, OR APPROVED EQUAL, MOUNTED TO THE PRIVATE SIDE OF THE DOOR.
- EXTERIOR DOOR CLOSERS SHALL BE NORTON SERIES 1600 CLOSERPLUS PARALLEL SPRING ARM BY NORTON DOOR CONTROLS, OR APPROVED EQUAL, MOUNTED TO THE PRIVATE SIDE OF THE DOOR.
- ALL FINISHES TO BE IN ALUMINUM, NORTON FINISH SYMBOL "AL". CONTRACTOR SHALL COORDINATE THE FABRICATION AND INSTALLATION OF ALL DOORS AND METAL FRAMES TO ACCOMMODATE STANDARD DOOR CLOSERS.

KICK-PLATES:
- #190S, 12" HIGH x 2'-10" WIDE (VERIFY WITH DOOR SIZE) ALUMINUM BY HAGER COMPANIES (800) 325-9995, OR APPROVED EQUAL.

ELECTRIC STRIKES:
- PROVIDED AND INSTALLED BY SECURITY VENDOR:
- VON DUPRIN 5100

DOOR POSITION CONTACT:
- PROVIDED AND INSTALLED BY SECURITY VENDOR

CARD READER:
- PROVIDED AND INSTALLED BY SECURITY VENDOR

LOCKSET KEY
(SEE DOOR SCHEDULE FOR ADDITIONAL HARDWARE SPECIFIC TO EACH DOOR)

ENTRY-1
- LOCKED; KEYED WITH THUMBTURN ON INTERIOR SIDE: SCHLAGE MODEL NUMBER ND53BD, WITH SMALL FORMAT INTERCHANGABLE CORE.

ENTRY-2
- FIXED; ENTRY BY KEY ONLY-NO THUMBTURN ON INTERIOR SIDE: SCHLAGE MODEL NUMBER [illegible], WITH SMALL FORMAT INTERCHANGABLE CORE.

PRIVACY
- LOCKED; NO KEY: SCHLAGE MODEL NUMBER ND40S.

PASSAGE-1
- NON-LOCKING: SCHLAGE MODEL NUMBER ND10S, WITH SMALL FORMAT INTERCHANGABLE CORE.

PANIC 1

PROVIDED AND INSTALLED BY GENERAL CONTRACTOR:
- CYLINDER LOCK (AS REQUIRED)
- "BEST LOCK" (OR "BEST LIKE"), 7-PIN SMALL FORMAT INTERCHANGEABLE, HIGH-SECURITY DRILL RESISTANT CORE.
- TYPICAL FRONT DOOR EXIT DEVICE:
  - TYPICAL FRONT DOOR NEW - CONCEALED RODS (CABLE 9849)
  - ACTIVE ELECTRIFIED: VON DUPRIN HD-QEL9848NL-OP
  - ACTIVE: VON DUPRIN 9848NL-OP
    - PASSIVE: VON DUPRIN 9848EO: EXIT ONLY DEVICE
  - TYPICAL FRONT DOOR RETROFIT - SURFACE ROD(S) (CABLE 9849)
  - ACTIVE ELECTRIFIED: VON DUPRIN HD-QEL9827NL-OP-LBR
  - ACTIVE: VON DUPRIN 9827NL-OP
    - PASSIVE: VON DUPRIN 9827EO: EXIT ONLY DEVICE
  - TYPICAL FRONT DOOR -RIM MOUNT
  - ACTIVE ELECTRIFIED: VON DUPRIN HD-QEL98NL-OP
  - ACTIVE: VON DUPRIN 98NL-OP
- TOP STRIKE: VON DUPRIN 299
- BOTTOM STRIKE (CUT IN GROUND): VON DUPRIN 304L
- DOOR SWEEP
- OFFSET PULL ON EXTERIOR SIDE.
- ELECTRIFIED DOOR CORD: VON DUPRIN 798-18
- ELECTRIFIED TRANSFER HINGE: VON DUPRIN EPT-10
- ELECTRIFIED POWER SUPPLY (VERIFY IF REQUIRED): VON DUPRIN PS914-2RS
- CLOSER: SEE "OTHER HARDWARE" LIST.

PROVIDED AND INSTALLED BY SECURITY VENDOR:
- CARD READER: SOFTWARE HOUSE SWH-4230-26B
- REQUEST TO EXIT (REX) MOTION DETECTOR: BOSCH DS160i

NOTE: PERFORMANCE OF FRONT DOOR IS AS FOLLOWS:

1. LOSS OF POWER:
   A. BATTERY BACKUP IS PROVIDED TO CARD ACCESS CONTROL AND LOCKING MECHANISMS.
   B. ALL LOCKING MECHANISMS SHALL BE FAIL-SAFE.
   C. IN THE EVENT OF A COMPLETE POWER LOSS, ALL ELECTRONICALLY CONTROLLED DOORS SHALL UNLOCK.

PANIC 3 - ABDSK-EG1-D2B-TC-B1-RC1-630 (RH) AND ABM-SK1 (STRIKE KIT)

PROVIDED AND INSTALLED BY GENERAL CONTRACTOR:
- CLOSER: SEE "OTHER HARDWARE" LIST.

PROVIDED AND INSTALLED BY SECURITY VENDOR:
- CYLINDER LOCK: FIXED; ENTRY BY KEY ONLY-NO THUMBTURN ON INTERIOR SIDE: SCHLAGE MODEL NUMBER ND80PD, WITH SMALL FORMAT INTERCHANGABLE CORE.
- SECURITECH AUTO-BOLT MAX (SERIES AB)
- DEADBOLT ONLY(D)
- MOUNTING: SURFACE MOUNT (S)
- AUXILLARY BOLTS: UPPER HORIZONTAL, LOWER HORIZONTAL (K)
- TRIM SET: INT: ESCUTCHEON, EXT: CONTROL TRIM (EG)
- LEVER STYLE: STANDARD (RETURN) (1)
- FUNCTION: 24VDC, REX, BPS (D2B)
- HINGE SIDE BOLTS: 1 BULLET-TYPE (B1)
- CYLINDER: SFIC MORTISE CYLINDER (RC1)
- FINISH: SATIN STAINLESS STEEL (630)
- FULL LENGTH, CONTINUOUS HINGE
- CARD READER: SOFTWARE HOUSE SWH-4230-26B
- REQUEST TO EXIT (REX) MOTION DETECTOR: BOSCH DS160i
- LIGHT SENSOR SWITCH
- PANIC BUTTON AND TRANSMITTER
- HIGH SECURITY METAL DOOR: INSULATED, 16 GAUGE: (EXAMPLE: STEELCRAFT L-SERIES F-STYLE)

PANIC 2

PROVIDED AND INSTALLED BY GENERAL CONTRACTOR:
- DOOR VIEWER: NEW VUE DS/1000. (ONLY FOR EXTERIOR EXIT DOOR)
- SECURITY HINGES: FULL LENGTH.
- PICK PROTECTION PLATE: PEMKO 3572SP.
- CLOSER: SEE "OTHER HARDWARE" LIST.

PROVIDED AND INSTALLED BY SECURITY VENDOR:
- CYLINDER LOCK (AS REQUIRED)
- "BEST LOCK" (OR BEST LIKE"), 7-PIN SMALL FORMAT INTERCHANGEABLE, HIGH-SECURITY DRILL RESISTANT CORE.
- ELECTRIFIED THREE POINT LATCHING EXIT DEVICE SYSTEM: VON DUPRIN LX-RX-QEL9857LD. (EMPLOYEE ENTRANCE/EXIT)
- EXIT ONLY - THREE POINT LATCHING EXIT DEVICE: VON DUPRIN 9857-LD-EO (EXIT ONLY)
- TOP STRIKE: VON DUPRIN 299.
- BOTTOM STRIKE (CUT IN GROUND): VON DUPRIN 304L
- LOCKSET: PULL WITH KEYED LOCK AND THUMBTURN.
- TRIM: VON DUPRIN 996L
- CARD READER: SOFTWARE HOUSE SWH-4230-26B
- REQUEST TO EXIT (REX) MOTION DETECTOR: BOSCH DS160i
- DOOR CONTROL DEVICE: MILLENIUM GROUP 149-100958
- ACCESS POWER SUPPLY WITH FIRE UNLOCK: ALTRONIX 12V DC (FOR CONNECTION TO THE FIRE ALARM SYSTEM).
- DOOR BELL KIT: NUTONE BK125LWH
- HIGH SECURITY METAL DOOR: INSULATED, 16 GAUGE: (EXAMPLE: STEELCRAFT L-SERIES F-STYLE)

ON SURFACE MOUNT CRASH BAR, BOTTOM ROD IS TO HAVE THE VON DUPRIN COVER, PART NUMBER RG-27-3 OVER THE LOWER PART OF THE ROD. IF IT IS NOT ACCEPTABLE, THE CRASH BAR UNIT IS TO BE ORDERED WITH THE OPTION OF LESS BOTTOM ROD.

NOTE: PERFORMANCE OF REAR DOOR IS AS FOLLOWS:

1. 3-POINT LATCHING DEVICE SHALL REMAIN UNLOCKED DURING BUSINESS HOURS. AFTER BUSINESS HOURS, 3-POINT LATCHING SHALL BE RELEASED WITH CRASH BAR.
2. FIRE UNLOCK SUBSYSTEM OF ACCESS CONTROL POWER SUPPLY SHALL SENSE CLOSED CIRCUIT OF FACP GENERAL ALARM ON FIRE ALARM AND RELEASE ALL ACCESS CONTROL LOCKS.
3. FIRE UNLOCK OF ALL ELECTRONICALLY CONTROLLED DOORS SHALL OCCUR CONCURRENTLY WITH FACP NOTIFICATION APPLIANCES.
4. ALL ELECTRONICALLY CONTROLLED DOORS SHALL REMAIN UNLOCKED UNTIL FIRE ALARM IS RESET.
5. LOSS OF POWER:
   A. BATTERY BACKUP SHALL BE PROVIDED TO ACCESS CONTROL POWER SUPPLY.
   B. BATTERY BACKUP TIME OF ACCESS CONTROL POWER SUPPLY SHAL BE 8 HOURS OR LESS.
   C. ALL LOCKING MECHANISMS SHALL BE FAIL-SAFE.
   D. IN THE EVENT OF A COMPLETE POWER LOSS, ALL ELECTRONICALLY CONTROLLED DOORS SHALL UNLOCK.

Order Plans @ WWW.LDDLine.com

MRA
Buildings Group
MRA ARCHITECTURAL SERVICES, INC.
Architects, Planners, Urban Designers, Landscape Architects, Engineers and Surveyors
1414 Key Highway, Suite M301
Baltimore, Maryland 21230
443-490-7201

TEI
TELEGENT ENGINEERING INC.
2216 COMMERCE ROAD
FOREST HILL, MD 21050
PHONE: 410-692-5816
FAX: 410-692-5853
WWW.TEL-ENG.COM

Client
Verizon
Jared Yerg
3700 Arco Corporate Drive
Charlotte, North Carolina 28273

Verizon
Simpsonville
NextGen

340 Harrison Bridge Road
Simpsonville, SC 29680

© CONTENTS COPYRIGHT 2020
MRA ARCHITECTURAL SERVICES, INC.

NO.	REVISION	DATE

FILE	DRAWN	ISSUED
17759x101	SKJ	06/19/2020

SHEET TITLE
Door Schedules and Finishes

SHEET NUMBER
38.01

Permit Documents