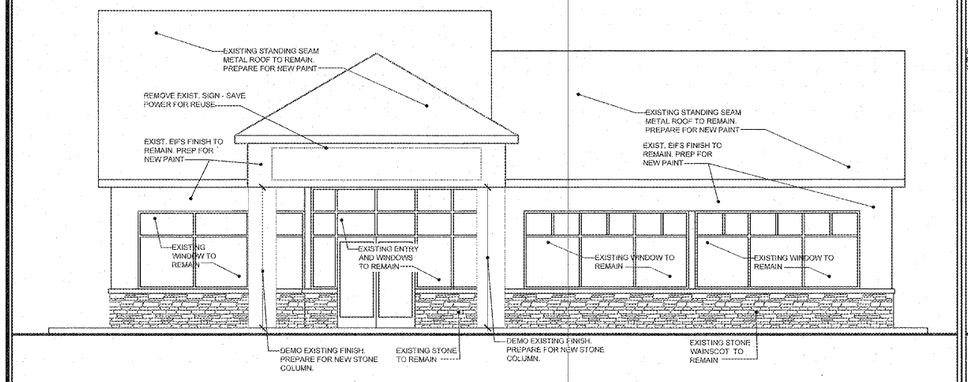

1 EXIST. FRONT ELEVATION
1/4" = 1'-0" NOTE:

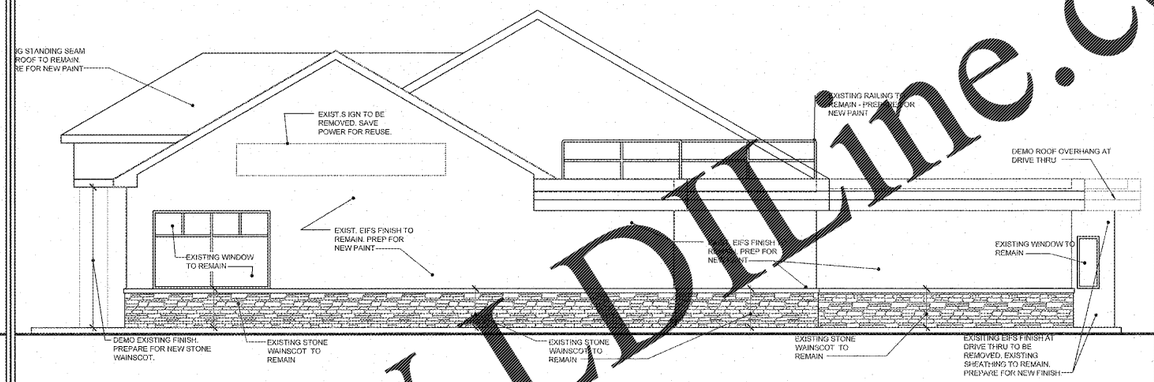

2 EXISTING RIGHT ELEVATION
1/4" = 1'-0" NOTE:

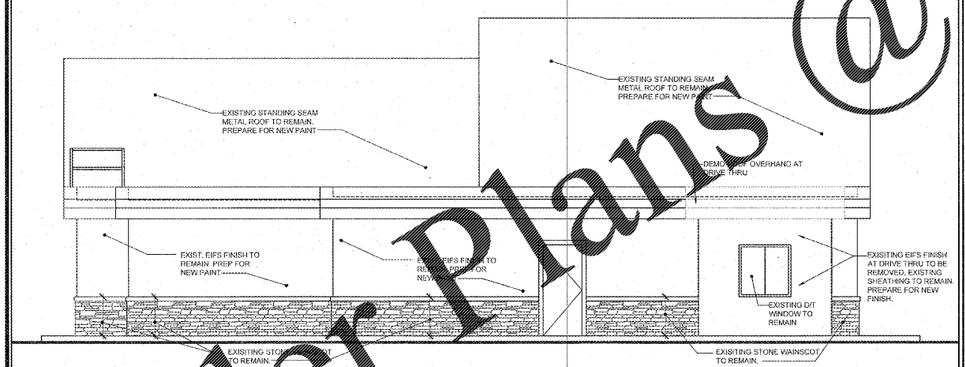

3 EXISTING REAR ELEVATION
1/4" = 1'-0" NOTE:

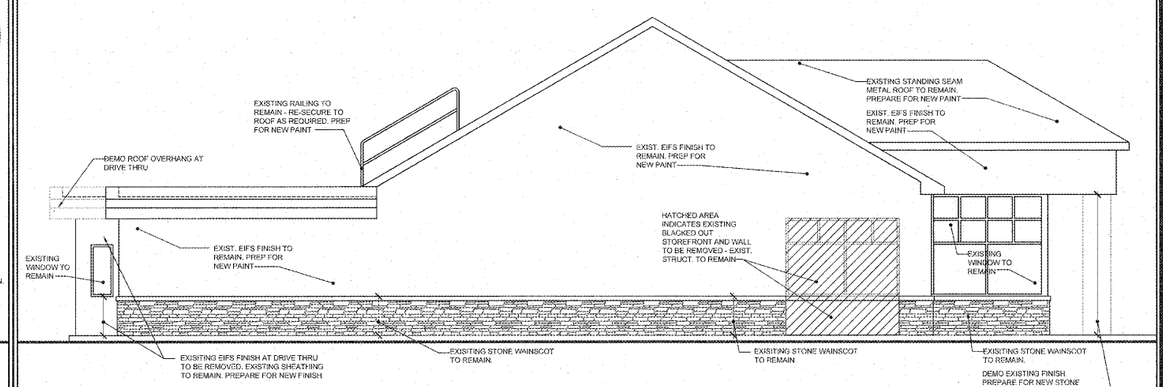

4 EXISTING LEFT SIDE ELEVATION
1/4" = 1'-0" NOTE:

NOTE: DRAWINGS ARE NOT TO SCALE IF SHEET IS PLOTTED ON 11" x 17"

Order Plans @ www.LDILine.com

THESE PLANS ARE CONFIDENTIAL PROPERTY OF DUNKIN' BRANDS, INC. UNDER RESTRICTED ACCESS.

dunkin' brands

PROJECT NO.: 17229

NRD national restaurant designers
ARCHITECTS & ENGINEERS
3005 Carrington Mill Blvd., Morrisville, NC 27560
ph: 919 544 7251 fax: 919 544 9399
A Division of LMHT Associates

COMMONWEALTH OF VIRGINIA
Glen Russell Lehmann
Lic. No. 003911
3/18/18
ARCHITECT

SET REVISIONS		
NO	DESCRIPTION	DATE

SHEET REVISIONS	
DATE	3-18-18
SCALE	
DRAWN	AY
CKD	TD
APPD	

DD FRESH BREW 1.0
DUNKIN DESIGN GUIDELINES
EXISTING EXTERIOR ELEVATIONS

PC NUMBER

A-4.0